## West Texas A&M University **Advising Services Degree Checklist** 2015-2016

(For assistance completing this form, contact Advising Services at 806-651-5300)

NAME:

\_\_\_\_\_ WT ID:\_\_\_\_\_ DATE:\_\_\_\_\_

## **Public Service and Administration Department of Political Science and Criminal Justice** OM 414 651-3310

CORE CURRICULUM COURSES: 42 HOURS +	HRS			
Communication (Code 10)	-	-		
ENGL 1301 Introduction to Academic Writing and Argumentation	3			
COMM 1315, 1318, or 1321	3			
Mathematics (Code 20)		-		
MATH 1314*, 1316*, 1324*, 1325*, 1332*/**, 1350*/**, 2412*, Of 2413* (extra MATH hour moves to Code 90)	3			
Life and Physical Sciences (Code 30)				
Take two courses from (extra lab hours move to Code 90): ♦ ANSC 1319; BIOL 1406 or 1408, 1407* or 1409*, 1411, 1413; CHEM 1405* or 1411*, 1412*; GEOL 1401 or 1403, 1402, 1404; PHYS 1401*, 1402*, 1411, 1412, 2425*,	6			
2426*; PSES 1301, 1307				
Language, Philosophy and Culture (Code 40)	1	I		
ANTH 2351, ENGL 2321*, 2326*, 2331*, 2341*, 2343*; HIST 2311, 2323, 2372; PHIL 1301, 2374; SPAN 2311*, 2312*/***, 2313*, or 2315* Choose 1	3			
Creative Arts (Code 50)				
ARTS 1303, ARTS 1304; DANC 2303; HUMA 1315; MUSI 1306 or 1208 and 1209* (extra MUSI hour moves to Code 90); Or THRE 1310 Choose 1	3			
American History (Code 60)	1	- T		
HIST 1301, 1302, 2301, 2381 Choose 2	6			
Government/Political Science (Code 70)	-			
POSC 2305 and 2306	6			
Social and Behavioral Sciences (Code 80)	1	1		
See University Core Requirements below	(3)			
Component Area Option (Code 90) Take six hours from:		[		
AGRI 2300; BIOL lab hours (from Code 30); BUSI 1304; CHEM				
lab hours (from Code 30); CIDM 1301 or 1315; CS 1301; ENGL 1101 (pending approval), 1302*, 2311*; FIN 1307, GEOL	6			
lab hours (from Code 30); IDS 1071 (1-3 hours); extra MATH	0			
hours (from Code 20); extra MUSI hour (from Code 50); PHIL 2303; PHYS lab hours (from Code 30)				
		NTC.		
PUBLIC SERVICE AND ADMINISTRATION MAJOR REQU 42 HOURS		-		
A grade of "C" or better must be earned in all courses required f	for majo	or.		
UNIVERSITY CORE REQUIREMENTS: 3 HOURS				
CORE 80 ECON 2301 Principles of Macroeconomics	3			
PUBLIC SERVICE AND ADMINISTRATION REQUIREMENTS: 39 HOURS All 3000- and 4000-level courses require three semester hours of political science unless otherwise indicated.				
POSC 4307 Municipal Government	3			
<b>POSC</b> /CRIJ/SOCI/SOCW 3362* Statistics for the Social Sciences	3			
POSC 4331 Administrative Law	3			
POSC 4352 Administrative Management	3			
CRIJ/EMA/POSC 4353 (4350) Public Administration	3			
POSC 4354 Public Personnel Administration				
	3			

## **Bachelor of Science Degree BS.PUBL.SERV.ADM (1120)**

ACCT 2301 Principles of Accounting I	3				
ACCT 2302* Principles of Accounting II	3				
ACCT 4391* Governmental and Non-Profit Accounting	3				
BUSI 3312* Business Law	3				
ECON 2302 Principles of Microeconomics	3				
ECON 4301* Industrial Organization and Regulation <b>OR</b> ECON 4332* Economics of the Public Sector	3				
BACHELOR OF SCIENCE REQUIREMENTS: 6 HOURS	OP	OPTION			
Six hours chosen from biology, chemistry, geology, geosciences, mathematics, physics and natural sciences.	6				
ELECTIVES: 33 HOURS BY ADVISEMENT—SEE NOTE					
ELECTIVES (ADVANCED)					
ELECTIVES (ADVANCED) ELECTIVES (ANY LEVEL)					

• NOTE: The core curriculum must total exactly 42 hours; excess hours must be moved to the major as an elective or a major requirement and stay within the 120-hour requirement or approved total submitted to the Coordinating Board for degree requirements. Some majors specify particular courses to meet core curriculum requirements when options are available. \* Indicates prerequisites—see catalog for more information.

\*\* While MATH 1332 and 1350 will fulfill core math requirements, they will NOT prepare students for higher-level math courses such as Plane Trigonometry (MATH 1316) or Pre-Calculus (MATH 2412). \*\*\* Or an equivalent course (second year, second semester) in a foreign language.

NOTE: At least 39 hours of advanced work (3000- or 4000-level courses) for which tuition is paid must be earned at WTAMU, and 30 of the final 36 hours counted toward the degree must be earned at WTAMU. A maximum of six semester hours in religion (RELI) and six semester hours in physical education (PHED) courses can count toward a baccalaureate degree.

Note: This is NOT a degree plan. After completing 30 hours, students
are encouraged to request an official degree plan by using the online
<b>Request for a Degree Plan</b> form. If unable to use the online form,
students can also submit a request in Old Main, Room 415 (or call 806-
651-2668). Students who have completed 45 hours will not be allowed
to progress without requesting a degree plan.



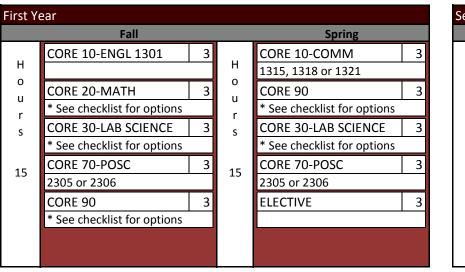
**Public Service and Administration** Department of Psychology, Sociology & Social Work

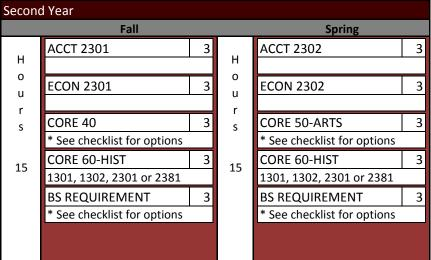
**BS.PUBLIC.ADM** 

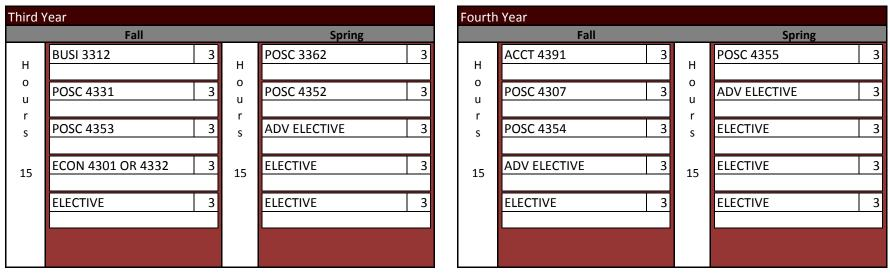
651-2590 OM 416

Degree Plan Total Hours: 120

Major Code: 120







DISCLAIMER: This curriculum guide should be used in conjunction with the corresponding degree checklist for general planning purposes only. The degree checklist (later a student's official degree plan) should be referred to as the comprehensive list of all courses required for the degree. An official degree plan is required after completing 45 hours. Students should always seek the advice of their academic adviser before scheduling classes.

\* See checklist for options. Core 90: Lab hours for 4-hour Core 30 (science) courses and extra hour from 4-hour Core 20 (math) courses must be counted in Core 90.